# AUTO PUMP STATUS CENTER

## PRESSURE ONLY



## MODEL #: 091-198-12-AP

File: IM\_091-198-12-AP\_revD.indd Rev: D, pg 3 WD Revised By: PSS Date: 2-01-2016

**3 YEAR WARRANTY** 

170 Cherry Avenue West Sayville, NY 11796 www.kussmaul.com



## INTRODUCTION

The Auto Pump Status Center is an air pressure sensor with indicator that displays air pressure in pounds per square inch (PSI). The indicator contains a numerical display and bar graph. The PSI indicator works in conjuction with an air pressure sensor. The air pressure sensor port can be connected to an air supply to measure and display PSI.

The indicator is designed to be mounted on the exterior of a vehicle so that the PSI condition may be easily viewed. The indicator fits the Kussmaul standard indicator panel cut out.

#### FEATURES

#### I. AUTO PUMP STATUS CENTER

- Pressure sensor interface with 5/32 air supply input port
- 2.5-digit display
- 4-segment bar graph

#### **II. AIR SUPPLY**

A 5/32 air supply input port is used to connect air supply to the pressure sensor interface and a 1/8 NPT is provided for connecting to the air tank.

#### III. PSI NUMERICAL DISPLAY

A 2.5-digit display provides a PSI reading of the supplied air pressure.

#### IV. BAR GRAPH

The 4-segment bar graph is a graphical representation of the air supply condition. The bottom bar will flash if the supply pressure is below 50 PSI. All bars are illuminated when the pressure reaches 150 PSI.

## OPERATION

The 091-198-12-AP consists of a pressure senor interface and an indicator to measure and display PSI. A bar graph on the indicator provides a graphical representation of the air supply condition.

During operation, the pressure sensor continiously monitors the air supply present at the air input port. The pressure sensor then genarates an analog signal, which is then sent to the indicator. The indicator then convertes the analog signal to the digital display. A 2-pin terminal connector is used to supply power to the pressure sensor interface. Additionally, a 4-pin terminal connector is used to interface the indicator with the pressure sensor. The 4-pin terminal provides power and pressure sensor signal to the indicator. Whenever the monitored air supply drops below 50 PSI the bottom bar graph LED will flash indicating low pressure. The 4-segment bar graph is fully illuminated when the air supply reaches 150 PSI.



## INSTALLATION INSTRUCTIONS

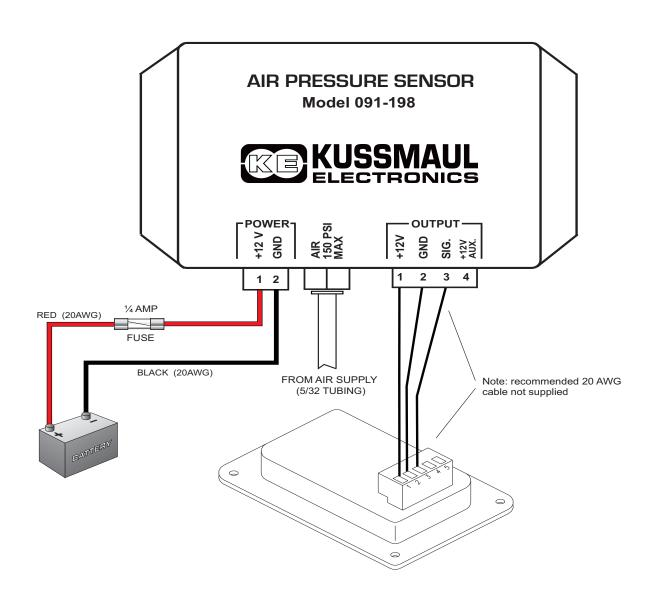
#### I. MOUNTING THE AUTO PUMP STATUS CENTER

- 1. Mount the pressure sensor interface in a suitable location protected from moisture and excessive heat.
- 2. The indicator is designed to be mounted on the exterior of a vehicle so that the PSI condition may be easily viewed.

#### II. WIRING THE AUTO PUMP STATUS CENTER

- 1. See Figure 1, Wiring the Auto Pump Status Center
- 2. Connect the air supply to the air pressure sensor input port using 5/32 tubing. A straight fitting, 1/8 NPT, is supplied for connecting to the air tank.
- 3. Connect DC input power to the 2-pin terminal. For continuous operation, supply continuous power to the pressure sensor interface.
- 4. Connect the indicator to the 4-pin terminal located on the pressure sensor interface.

#### **III. FIGURE 1, WIRING THE AUTO PUMP STATUS CENTER**

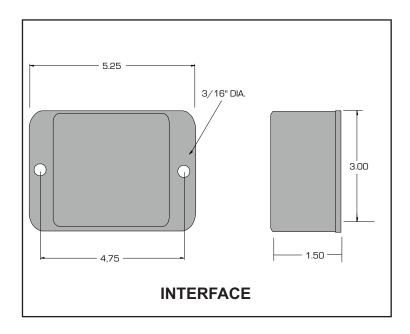


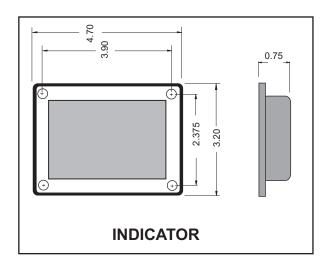
## SPECIFICATIONS

Input Voltage: 7-16 VDC (12 VDC nominal) Input Current: 100 mA, maximum Input Fuse: 250 mA (1/4 Amp) Air Supply: 150 PSI, max Hardware Pack Provided: (1) PLBPC4-01: Fitting, Straight, 1/8 NPT X 5/32 (36") WIR1B-201-10: Nylon, M 5/32" O.D. Tubing

Weight: .5 pounds

## **OUTLINE DRAWING**






170 Cherry Avenue West Sayville, NY 11796 www.kussmaul.com



## **OPTIONAL ACCESSORIES**

#### I. INDICATOR SEAL, MODEL #: 091-39-109

• Provides a waterproof seal for the status center display.



170 Cherry Avenue West Sayville, NY 11796 www.kussmaul.com



#### INSTALLATION RECORD

DATE	INSTALLED	
	-	_

INSTALLED BY

VEHICLE IDENTIFICATION \_\_\_\_\_

## WARRANTY POLICY

All products of Kussmaul Electronics are warranted to be free of defects of material or workmanship. Liability is limited to repairing or replacing at our factory, without charge, any material or defects which become apparent in normal use within 3 years from the date the equipment was shipped. Defective products should be returned to Kussmaul Electronics with shipping charges prepaid. Upon repair, products will be returned to customer with shipping charges paid.

Kussmaul Electronics shall have no liability for damages of any kind to associated equipment arising from the installation and/or use of the Kussmaul Electronics products. The purchaser, by the acceptance of the equipment, assumes all liability for any damages which may result from its installation, use or misuse, by the purchaser, his or its employees or others.



Members of Fire and Emergency Manufacturers and Service Association



Members of National Fire Protection Association

Members of Fire Apparatus Manufacturers Association



170 Cherry Avenue West Sayville, NY 11796 www.kussmaul.com

