SAFETY LOCK 4

ANIT-THEFT DEVICE

A CONTROLLER WHICH PERMITS UNATTENDED ENGINE OPERATION **BUT PREVENTS UNAUTHORIZED USE OF THE VEHICLE**

SIMPLE INSTALLATION

PERMITS ENGINE TO RUN WITH THE IGNITION KEY REMOVED

ENGINE STOPS AND CANNOT BE **RESTARTED IF ATTEMPT IS MADE TO DRIVE AWAY**

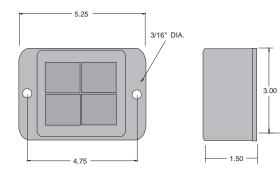
MODEL #091-160

This simple, low cost controller bypasses the ignition switch when activated by the closure of a momentary switch. The operator may then remove the ignition key without shutting the engine down. Move-ment of the vehicle is prohibited by interlocking the SAFETY LOCK 4 with the brake light switch, a neutral safety switch on the gearshift or a parking brake operated switch. Operating any one of these will cause the relays in the

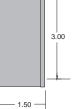
SAFETY LOCK 4 to drop out and interrupt the ignition circuit to stop the engine. The authorized operator need only insert the key and turn on the ignition to operate the vehicle. With the key in the lock and turned on, the ignition circuit is completed as normal and the opening of the SAFETY LOCK 4 relays has no effect on engine operation.

The SAFETY LOCK 4 contains 4 relays to permit energizing 3 auxiliary circuits in addition to the ignition switch bypass.

SPECIFICATIONS: Volts: 12 volts, D.C. Relay Contacts: Normally open, 30 Amps. Weight: 4 ounces Enclosure: Unsealed



OUTLINE DRAWING



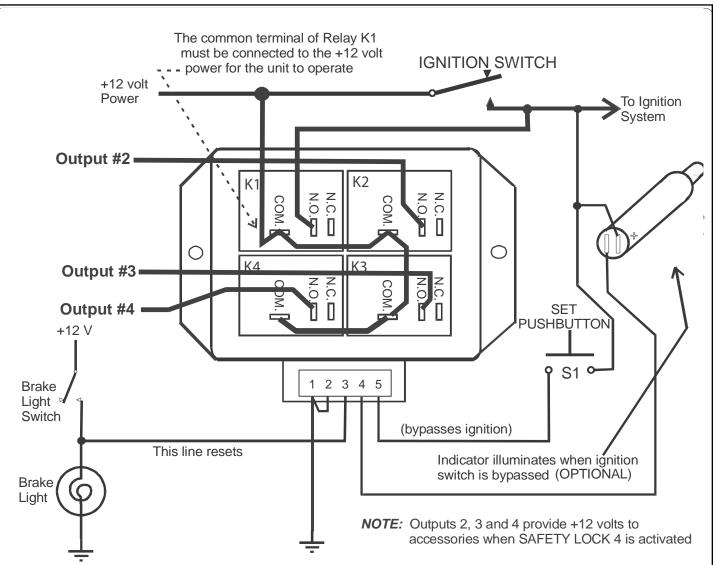
170 Cherry Avenue West Sayville, NY 11796 www.kussmaul.com

File: IM 091-160 Rev: Revised By: AS/JRN Date: 01/23/18



Ph: 800-346-0857 Fax: 631-567-5826 sales@kussmaul.com





INSTALLATION:

- 1. Mount unit in a suitable location protected from moisture and excessive heat.
- 2. Wire in accordance with the wiring diagram above

OPERATION:

- 1. With the engine running depress the momentary SET switch S1. The relay will close, the LED will be illuminated and the engine will continue to run when the key is removed.
- 2. Remove the key from the ignition. The LED will continue to be illuminated and the engine will continue to run.
- 3. Step on the foot brake. The LED will go out and the engine will stop.
- 4. Start the engine and repeat step 1.
- 5. Insert the key, turn ignition switch to ON and verify that the ergine continues to run when the brake pedal is depressed.

MODEL 091-160 SAFETY LOCK 4

A Controller To Permit Engine Operation With The Ignition Switch Removed

INSTALLATION AND WIRING INSTRUCTIONS